## USING HYDRAULIC PARAMETERS TO ESTIMATE LONGITUDINAL DISPERSION COEFFICIENT IN OPEN CHANNEL

# Dr. Karim Rashid Gubashi Head of Environmental Eng. Dep. College of Engineering Al-Mustansirya University

#### **ABSTRACT**

A comparative analysis of previous theoretical and empirical equations is applied to evaluate their behavior in predicting dispersion coefficient in open channel. A new simplified method for predicting dispersion coefficients using hydraulic parameters is developed. A nonlinear multiple regression method is

prepared to derive a new equation of dispersion coefficient. This equation is proven to be superior in explaining dispersion coefficient of open channel more precisely, as compared to existing equations.

Keywords: Longitudinal dispersion, hydraulic parameters, dispersion coefficients

#### LIST OF SYMBOLS

D Longitudinal dispersion coefficient,  $(m^2/s)$ 

h Depth of water, (m).

Q Flow of water,  $(m^3/s)$ 

u Velocity of flow, (m/s)

u\* Shear velocity, (m/s)

g Gravitational acceleration, m<sup>2</sup>/sec

W Width of the channel, m

S Slope of the channel

R Hydraulic radius, m

 $D_p$  Predicted dispersion coefficient,  $m^2/sec$ 

111 / 500

D<sub>m</sub> Measured dispersion coefficient,

m<sup>2</sup>/sec

Re Reynolds number

Fluid density, kg/m<sup>3</sup>

μ Fluid viscosity, Pa.sec

#### INTRODUCTION

Engineers may encounter the problem of predicting the result of accidental of spillages radioactive material (terrorism) or setting the level of discharges from a pollutant source. Whatever the specific application, there is a need for reliable models of radioactivity solute transport in open channel flows and to calculate doses that response from these concentrations. In solute transport models, the velocity and dispersion coefficients in the channel must be known. Dispersion coefficients represent all the mixing processes in the flow [1]. Longitudinal dispersion coefficient can be estimated using the groups of fluid properties; including fluid density, viscosity and hydraulic characteristics; which include mean velocity, shear velocity and depth of flow.

Several empirical and analytical equations for computing the longitudinal dispersion coefficient have been recommended by various investigators. These equations produce values of longitudinal dispersion coefficient which vary widely for the same flow conditions. In this study the dispersion coefficient in

the flume of hydraulic laboratory of the Engineering at AL-Mustansiriya University is estimated by measuring the other elements of the mixing process. Several new data have been generated during this work. Twenty four data sets have been used to develop equation which predicts longitudinal dispersion coefficient in open channel using hydraulic parameters.

## THEORETICAL AND EMPIRICAL APPROACHES

Taylor <sup>[2]</sup> first introduced a concept for the longitudinal dispersion coefficient for longitudinal mixing in a straight circular tube in turbulent flow. Taylor derived his equation theoretically as follow:

$$D = 10.11 \text{ U} \cdot \text{...}$$
 .....(1)

in which r= tube radius; and U\*=shear velocity which is given as

$$U_* = \sqrt{gRS} \qquad \dots \dots (2)$$

in which g= gravitational acceleration; R=hydraulic radius; and S= the slope of the energy grade line. Elder [3] extended Taylor method for uniform flow in an open channel of infinite width. He derived a dispersion equation assuming a logarithmic velocity profile and assuming that the mixing coefficient for momentum transfer and mass transfer in the vertical direction are the same. Elder derived the following equation:

$$D = 5.93 \text{ h U}*$$
 ..... (3)

in which h= depth of flow.

Elder's equation has been widely used because it is simple and has sound theoretical background. However, it has been suggested that his equation may not describe dispersion in natural streams <sup>[1]</sup>. Fischer <sup>[4,5]</sup> showed that Elder's equation significantly underestimates the natural dispersion in real streams, because it does not consider the transverse variation of the velocity profile across the stream. He postulated that in most natural streams, the transverse profile of the velocity is far more important than the vertical profile in producing longitudinal dispersion.

Parker [6] adapted Taylor's turbulent flow equation to an open channel by

substituting the hydraulic radius for the half pipe radius. The resulting equation is

$$D = 14.28R^{3/2}\sqrt{2gS} \qquad .....(4)$$

Fischer <sup>[7]</sup> developed a simpler equation by introducing a reasonable approximation of the triple integration, velocity deviation, and transverse turbulent diffusion coefficient. The result is

$$D = 0.011 \frac{U^2 W^2}{h U_*} \qquad \dots (5)$$

Eq. (5) has the advantage of simplicity in that it can predict dispersion coefficient by using only the data of cross-sectional parameters, which are easily mean obtained for a stream. McQuivey and Keefer [8] developed a simple equation of dispersion coefficient using the similarity between the 1D solute dispersion equation and the 1D flow equation, especially when Froude number is less than 0.5. They initially derived an equation which relates the longitudinal dispersion coefficient and the flow dispersion coefficient. Then by the linear least-square regression of the field data, they derived an empirical equation for longitudinal dispersion coefficient as

$$D = 0.058 \frac{hU}{S} \qquad \dots (6)$$

Magazine et al. [9] experimentally studied the effect of large-scale bed and side roughness on dispersion. derived an empirical predictive equation for estimation of dimensional dispersion coefficient using roughness parameters of the channel, such the Reynolds number, details of boundary size, and spacing of roughness elements to account for blockage effects. Based on the experimental results of their study and an analysis of the available existing dispersion data, they developed the following expression:

$$\frac{D}{RU} = 75.86P^{-1.632} \qquad \dots (7)$$

in which P= a generalized roughness parameter incorporating the influence of the resistance and blockage effects, which are result of the roughness elements. For the prediction of dispersion coefficient in

natural streams, Magazine et al. [9] proposed the following equation:

$$P = 0.4 \frac{U}{U_{\odot}} \qquad \dots \tag{8}$$

Asai and Fujisaki [10] examined the dependence of the longitudinal dispersion coefficient on the width-to-depth ratio by using the k- model. They showed that the dispersion coefficient increases as the width-to-depth ratio increases up to 20; as the width-to-depth ratio increases further, the dispersion coefficient tends decrease. Iwasa and Aya [11], by analyzing their laboratory data and previous field data collected by Nordin and Sabol [12] and others, derived an equation to predict the dispersion coefficient in natural streams and canals. The result is

$$\frac{D}{hU_*} = 2.0 \left(\frac{W}{h}\right)^{1.5}$$
 .... (9)

Gubashi, et al.<sup>[13,14]</sup> derived from series of laboratory experiments conducted on an open channel the following equation:

$$D = 17.018 * hU_* + 0.0035$$
 ...(10)

## COMPARISON WITH STREAM DATA

In order to test the behavior of the existing dispersion coefficient equations, 24 data sets measured in flume of hydraulic laboratory of the Engineering at Al-Mustansirya University were collected (see Gubashi, et al. [13,14]. These data sets contain hydraulic parameters including mean depth, mean velocity, slope and width of the flume.

To calculate the observed dispersion coefficient from field data, the moment method was considered. The field data sets with measured dispersion coefficients are listed in Table 1.

Among the methods for predicting dispersion coefficient suggested by previous investigators, five simple theoretical and empirical equations were tested using 24 field data sets. These included the dispersion equations proposed by Elder [3], McQuivey and Keffer [8] Fischer [7], Magazine et al. [9], and Gubashi et al. [13]. The dispersion coefficients that were calculated using the selected equations were compared with measured data and are shown in Figs. 1 to 5. In these figures., D<sub>p</sub> is the predicted dispersion coefficient, and  $D_m$  is the measured dispersion coefficient.

These figures show that the use of Elder's equation significantly underestimates measured values(see Fig. 5), whereas McQuivey an Keffer's equation (Fig. 2), Fischer's equation (Fig. 4) and Magazine equation (Fig. 3) generally overestimates. The equation of Gubashi et al. (Fig. 1) predicts values which agree relatively well with measured values.

To evaluate the difference between measured and predicted values of the dispersion coefficient more quantitatively, discrepancy ratio which is defined by White et al. [15] is used as an error measure.

Discrepancy Ratio = 
$$\log \frac{D_p}{D_m}$$

If the discrepancy ratio is 0, the predicted value of the dispersion coefficient is identical to the measured dispersion coefficient. If the discrepancy ratio is larger than 0, the predicted value of the dispersion coefficient overestimates, and if the discrepancy ratio is smaller than 0, it underestimates. Accuracy is defined

as the proportion of numbers for which the discrepancy ratio is between -0.3 and 0.3 for the total number of data.

Discrepancy ratios for each equation for the 24 field data sets are shown in Figs. 6 to 10. These figures show that equation of Gubashi et al. (Fig. 6) is more accurate than the other equations.

## DEVELOPMENT OF NEW EQUATION

which influence Major factors dispersion characteristics of pollutants in open channels can be categorized into three groups: fluid properties, hydraulic characteristics of the channel. geometric configurations [16]. The fluid properties include fluid density, viscosity, and so on. The cross-sectional mean velocity, shear velocity, and the depth of flow can be included in the category of bulk hydraulic characteristics. The bed forms can be regarded as the geometric configuration. The dispersion coefficient can be related to these parameters as:

$$D = f_1 (, \mu, U, U_*, h, S_f)$$
 .... (11)

in which = fluid density;  $\mu$  = fluid viscosity; and  $S_f$  = bed shape factor.

By using dimensional analysis, a new functional relationship between dimensionless terms was derived as

$$\frac{D}{hU_*} = f_2 \left( \dots \frac{Uh}{\sim}, \frac{U}{U_*}, S_f \right) \qquad \dots (12)$$

in which  $\frac{D}{hU_*}$  = dimensionless dispersion

coefficient; ...  $\frac{Uh}{\tilde{c}}$  = Reynolds number;

$$\frac{U}{U_*}$$
 = friction term .  $S_f$  = bed shape factor.

In this study, this parameter was dropped because it represent parameter not easily collected for open channel, and furthermore, the influence of this parameter can be included in the friction term. Thus Eq. (12) reduces to

$$\frac{D}{hU_*} = f_3 \left( \dots \frac{Uh}{\sim}, \frac{U}{U_*} \right) \qquad \dots \dots (13)$$

This functional relationship indicates that dispersion coefficient is dependent only on hydraulic parameters. These parameters are depth of flow, h, mean velocity, U, shear velocity, U\*, and fluid properties.

To test the correlation between the dimensionless dispersion coefficient and dimensionless parameter included in Eq. (13),plots of measured dispersion coefficient versus measured hydraulic parameters were constructed using arithematic plot scale. The of dimensionless dispersion coefficient versus Reynolds number is shown in Fig. (11). This Fig. shows that, for the data collected in open channel, the Reynolds number has an insignificant effect for fully turbulent flow on the dimensionless dispersion coefficient. This confirms the assumption that, for turbulent flow in rough open channel, the effect of Reynolds number is probably negligible.

The plot of D/hU\* versus U/U\* is shown in Fig. (12). This figure demonstrates that the dimensionless dispersion coefficient appears to have some dependency on the friction term.

#### REGRESSION METHOD

A standard nonlinear multiple model is prepared by the writer in which dependent variable Y is related to N unknown independent variables X which can be given as:

$$Y = aX_1^b X_2^c X_3^d \dots X_N^z$$
 (14)

in which X=independent variables which represent the hydraulic parameters; a, b, c, ...z =unknown regression coefficients. Taking logarithms of Eq. (14), a linear multiple form can be derived as follows:

The solution of Eq. (15) is usually obtained by a least-squares method in which a sum of the squares of the residuals is minimized. Eq. (15) is transformed as:

$$Y_0= A + B L_1 + C L_2 + D L_3$$
  
.....+ZL<sub>N</sub> ....(16)

By using the least-square error method, the normal standard equations are resulted as:

$$\sum Y_{o} = nA + B \sum L_{1} + C \sum L_{2} + D \sum L_{3} \dots \dots (17)$$

$$\sum L_{1}Y_{o} = A \sum L_{1} + B \sum L_{1}^{2} + C \sum L_{1}L_{2}$$

$$+ D \sum L_{1}L_{3} \dots \dots \dots (18)$$

$$\sum L_{2}Y_{o} = A\sum L_{2} + B\sum L_{1}L_{2} + C\sum L_{2}^{2} + D\sum L_{2}L_{3} \dots (19)$$

$$\sum L_{3}Y_{o} = A\sum L_{3} + B\sum L_{1}L_{3} + C\sum L_{2}L_{3} + D\sum L_{3}^{2}$$

$$\dots (20)$$

$$\sum_{N} L_{N} Y_{o} = A \sum_{N} L_{N} + B \sum_{N} L_{1} L_{N} + C \sum_{N} L_{N} L_{2} + D \sum_{N} L_{N} L_{3} \dots + Z \sum_{N} L_{N}^{2}$$
......(21)

A basic program is prepared to solve this model and calculation parameters of multiple regression A, B, C, ......Z. In this study, the solution of the above linear equations is made using Gaussian elimination method. The flow chart explaining this procedure is shown in Fig.(13).

#### **NEW DISPERSION EQUATION**

In this study, a nonlinear multiregression equation for predicting the dimensionless dispersion coefficient as a function of the friction term and Reynolds number is derived by using nonlinear multiple model. The data sets used in the development of the new dispersion coefficient equation are the same as those used in the comparison of the previous dispersion coefficient equations. Among 24 data sets, 12 measured data sets (see Table 1) were selected to derive the dispersion coefficient, and 12 measured data sets were used to verify the new dispersion coefficient equation.

The new regression equation derived by using a nonlinear multiple regression model is given as:

$$\frac{D}{hU_*} = 14.723 \left(\frac{U}{U_*}\right)^{-7.224} \text{Re}^{1.684} \quad \dots (22)$$

In deriving Eq. (22), the correlation coefficient is 0.87.

#### **VERIFICATION**

Twelve measured data sets that were not used in the derivation of the regression equation are used to verify the proposed equation (22) for predicting dispersion coefficient. The dispersion coefficients predicted by the proposed equation and the existing equations are compared with measured dispersion coefficients. One existing dispersion equation that was proven to be relatively better than other equations in predicting dispersion

coefficient in open channel is selected; this is Gubashi et al. [13] equation .

The comparisons of estimated dispersion equations with measured data are shown in Fig. 14. This figure shows that the proposed equation (22) predicts quite well, whereas Gubashi et al. [13] equation underestimate in some cases.

A discrepancy ratio of new equation for 24 field data sets is shown in Fig. 15. The proposed equation predicts better than the equation of Gubashi et al. [13], and the discrepancy ratio of the new dispersion coefficient equation ranges from -0.16 to 0.3. These results demonstrate that the dispersion coefficient new equation developed in this study is superior to the existing equations in predicting dispersion coefficient more precisely in open channel.

#### **CONCLUSIONS**

The results of this study show that, among the existing dispersion coefficient equations, Elder's equation is not amenable to estimate the dispersion coefficient of the 1D dispersion model because it underestimates significantly. Gubashi et al. [13] equation predict good estimate, whereas the equations of

McQivey and keefer <sup>[8]</sup>, Fischer <sup>[7]</sup>, and Magazine et al. <sup>[9]</sup> overestimate significantly.

In addition to the comparative analysis of previous theoretical and empirical equations, a new, simple method for predicting dispersion coefficients by using hydraulic parameters, which are easily obtained for open channel, has been developed. Dimensional analysis was implemented to select physically meaningful parameters that are required for the new equation in order to predict longitudinal dispersion in open channel. The nonlinear multiple model has been prepared to derive a new dispersion coefficient equation. The proposed equation allows superior prediction as compared to the existing equations, and the discrepancy ratio of the new dispersion coefficient equation ranges from -0.16 to 0.3. The dispersion coefficient estimated by the proposed equation can be used when the 1D dispersion model is applied to open channel where mixing and dispersion data has not been collected, and thus the measured dispersion coefficient is not available.

#### **REFERENCES**

- Fischer, B. H., E. J. List, R. C. Y. Koh,
   J. Imberger, N. H. Brooks," Mixing
   Inland and Coastal Waters",
   Academic Press Inc., New York,
   (1979).
- 2) Taylor, G. I. 1954, "Dispersion of Matter in Turbulent flow Through a Pipe " Proc., Royal Soc., London, U.K., Ser. A, 223, 446-468.
- 3) Elder, J. W. 1959, "The Dispersion of a Marked Fluid in Turbulent Shear Flow" J. Fluid Mech., Cambridge, U.K.,5(4), 544-560.
- 4) Fischer, B. H. 1966."Longitudinal Dispersion in Laboratory and Natural Streams." Rep. KH-R-12, Keck Lab. Of Hydr. And Water Resources, California Institute of Technology, Pasadena, Calif.
- Fischer, B. H. 1986. "Dispersion Predictions in Natural Streams." J. Sanit. Engrg. Div., ASCE, 94(5),927-943.
- 6) Parker, F. L. 1961. "Eddy Diffusion in Reservoirs and Pipelines." J. Hydr. Div., ASCE, 87(3). 151-171.
- 7) Fischer, B. H. 1975. "Discussion of Simple Method for Predicting

- Dispersion in Streams. "by R. S. McQuivy and T. N. Keefer. "J. Envir. Engrg. Div. ASCE, 101(3), 453-455.
- 8) McQuivey, R. S., and Keefer, T. N. 1974. "Simple Method for Predicting Dispersion in Streams." J. Envir. Engrg. Div., 100(4), 997-1011.
- 9) Magazine, M. K., Pathak, S. K., and Pande, P. K. 1988. "Effect of bed and Side Roughness on Dispersion in Open Channel. " J. Hydr. Engrg., ASCE 114(7), 766-782.
- 10) Asai, K., and Fujisaki, K. 1991.

  "Effect of Aspect Ratio on Longitudinal Dispersion Coefficient."

  Proc., Int. Symp. On Envir. Hydr. A.
  A. Balkema, Rotterdam, The Netherlands, 493-498.
- 11) Iwasa, Y., and Aya, S. 1991.

  "Predicting Longitudinal dispersion coefficient in Open Channel Floows."Proc. Int. Symp. On Envir. Hydr., Hong Kong, 505-510.
- 12) Nordin, C. F., and Sabol, G. V. 1974. "Empirical Data on Longitudinal Dispersion in Rivers. " U. S. Geological Survey Water Resources Investigation 20-74, Washington, D.C.

- 13) Gubashi, K. R. and Majeed, M. K. 2006. "Estimating Longitudinal and Transverse Dispersion Coefficients in Open Channel." Tikrit Journal of Eng. Sc., University of Tikrit Coll. Of Eng., Vol.13 No.4, 96-115.
- 14) Gubashi, K. R., Marouf, B. A. and Majeed, M. K. 2007. "An Experimental Study of Radioactivity Dispersion in Open Channels." Tikrit Journal of Eng. Sc., University of Tikrit Coll. Of Eng., Vol.14 No.1, 44-66.
- 15) White, W. R., Milli, H., and Crabbe, A. D. (1973). "Sediment Transport: an Appraisal Methods, Vol.

- 2: Performance of Theoretical Methods When Applied to Flume and Field Data." Hydr. Res. Station Rep., No. IT119, Wallingford, U.K.
- 16) Won Seo,& Tae Sung Cheong, "Predicting Longitudinal Dispersion Coefficient in Natural Streams" J. Hydraulics Div. ASCE Jan. HY1 pp25-32, (1998).

Table (1) Results of longitudinal dispersion coefficients.

EXP.	Flow	Average	Second	Shear
			Moment	Velocity*
NO.	Discharge	Velocity	Mehtod	Depth
	(L/s)	(m/s)	$D(m^2/s)$	$(m^2/s)$
1	0.9	0.05923	0.029824	0.000283
2	1	0.062585	0.02109	0.000307
3	1.1	0.06482	0.042657	0.000331
4	1.24	0.06925	0.034211	0.000357
5	3.05	0.11971	0.008361	0.000609
6	3.06	0.120235	0.013611	0.000609
7	4.43	0.14864	0.011592	0.000767
8	4.58	0.149445	0.021554	0.0008
9	5.1	0.15764	0.012282	0.000868
10	5.76	0.169485	0.015896	0.000938
11	5.98	0.17163	0.02261	0.000973
12	6.2	0.1738	0.02655	0.001009
13	6.26	0.175355	0.027537	0.001009
14	6.85	0.1831	0.029083	0.001082
15	7.71	0.19296	0.028074	0.001194
16	8.02	0.19653	0.027133	0.001232
17	8.7	0.204555	0.02954	0.00131
18	9.08	0.209385	0.02356	0.00135
19	9.34	0.211335	0.026454	0.00139
20	9.65	0.21409	0.026021	0.00143
21	10.05	0.21903	0.033231	0.001471
22	11.78	0.23491	0.0307	0.001679
23	12.22	0.23965	0.02548	0.001722
24	12.24	0.240045	0.02905	0.001722

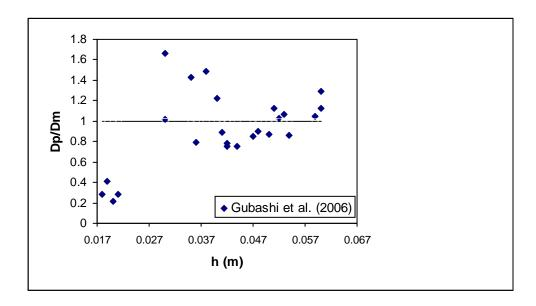


Fig. 1 Comparison of Estimated Dispersion Coefficients by Gubashi et al (2006) With Measured Data.

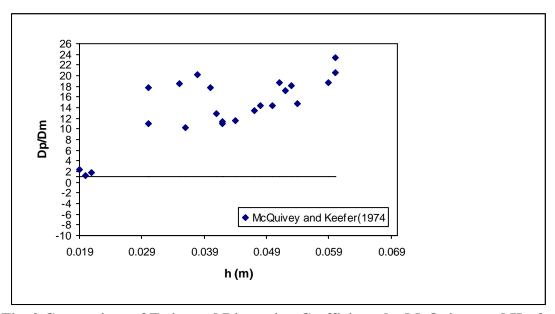


Fig. 2 Comparison of Estimated Dispersion Coefficients by McQuivey and Keefer (1974) With Measured Data.

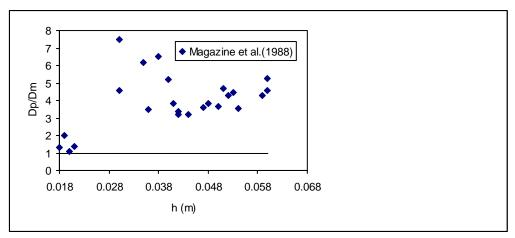


Fig. 3 Comparison of Estimated Dispersion Coefficients by Magazine et al. (1988) With Measured Data.

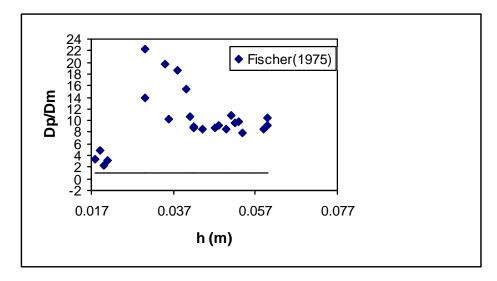


Fig. 4 Comparison of Estimated Dispersion Coefficients by Fischer (1975) With Measured Data.

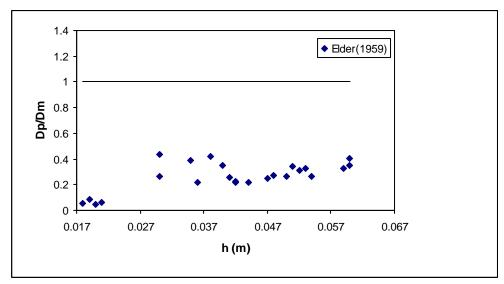


Fig. 5 Comparison of Estimated Dispersion Coefficients by Elder (1959) With Measured Data

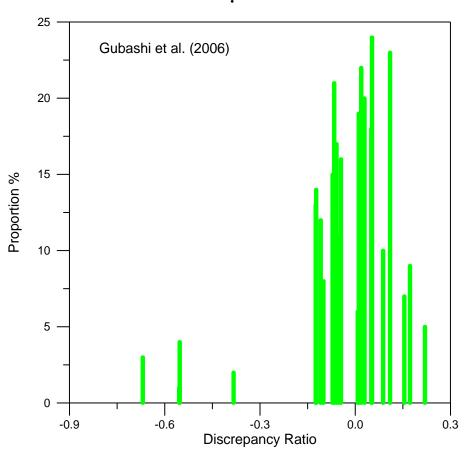


Fig 6 Comparison of Discrepancy Ratios of Eq. Proposed by Gubashi et al.(2006)

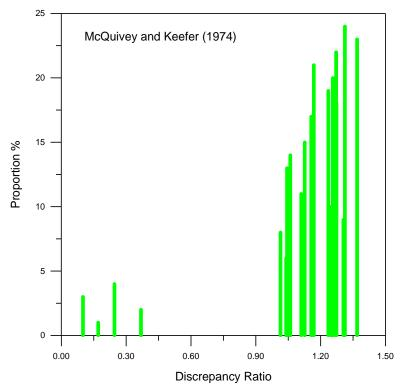


Fig 7 Comparison of Discrepancy Ratios of Eq. Proposed by McQuivey and Keefer (1974)

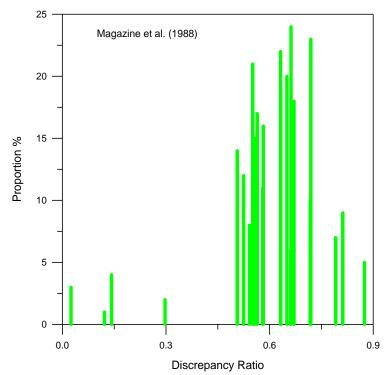


Fig 8 Comparison of Discrepancy Ratios of Eq. Proposed by Magazine et al. (1988)

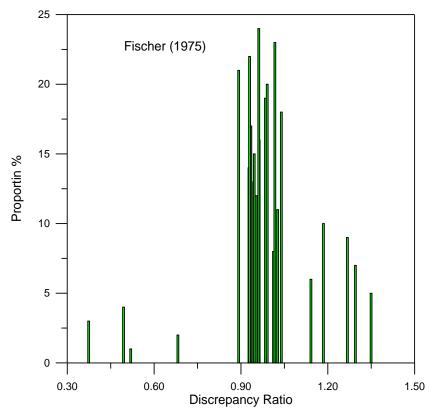


Fig 9 Comparison of Discrepancy Ratios of Eq. Proposed by Fischer (1975)

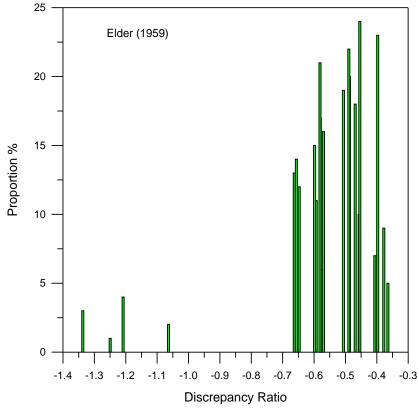


Fig 10 Comparison of Discrepancy Ratios of Eq. Proposed by Elder (1959).

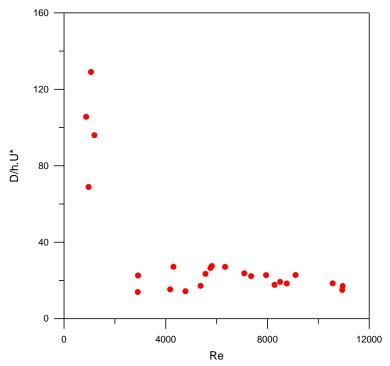


Fig. 11 Plots of Dimensionless Dispersion Coefficient (D/hU\*) Versus Reynolds Number.

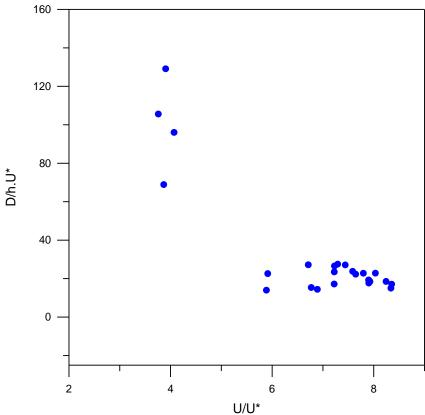


Fig. 12 Plots of Dimensionless Dispersion Coefficient (D/hU\*) Versus Friction Term (U/U\*).

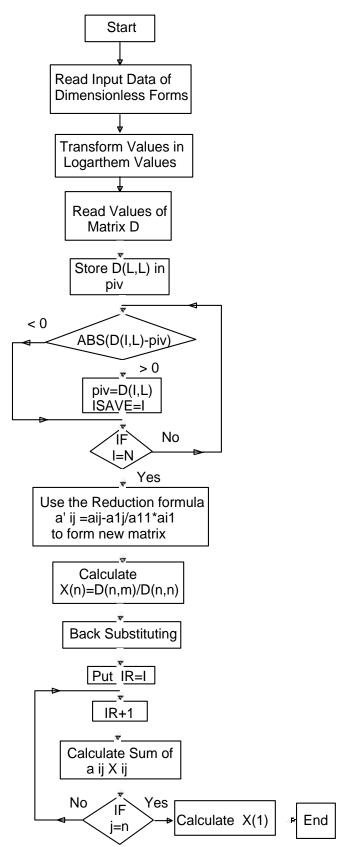


Fig. 13 Flow chart of Nonlinear Multiple Regression Analysis.

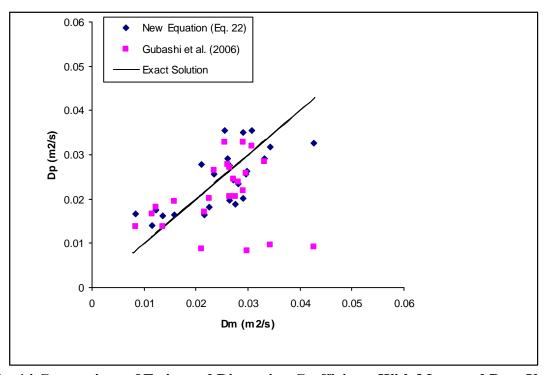


Fig. 14 Comparison of Estimated Dispersion Coefficients With Measured Data Used in Verification

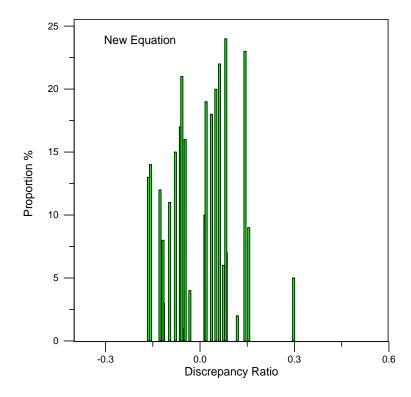


Fig. 15 Comparison of Discrepancy Ratios of New Equation.

### استخدام المتغيرات الهيدروليكية لتقدير معامل النشتت الطولي في القناة المفتوحة

د. كريم رشيد كباشي
 قسم هندسة البيئة
 الجامعة المستنصرية

#### الخلاصة

أجربت مقارنة تحليلة بين معادلات تجربية ونظرية سابقة لبيان دقتها في التبار لمعامل التشتت في القوات المفوحة. تم تطوير معادلة جديدة للتبار لمعامل التشتت باستخدام المتغيرات الهيدرولكية وأعدت من أجل ذلك طريقة الانحدار المتعدد الغير خطي لاشتقاق تلك المعادلة وعد أجراء المقارنة تبين ان هذه المعادلة ذات دقة عالية في التبار لمعامل التشتت في القاة المفوحة عد مقارنتها مع ميلاتها من المعادلات السابقة.

الكلمات الدالة: التشتت الطولي , المتغرات الهيدرولكية , معاملات التشتت